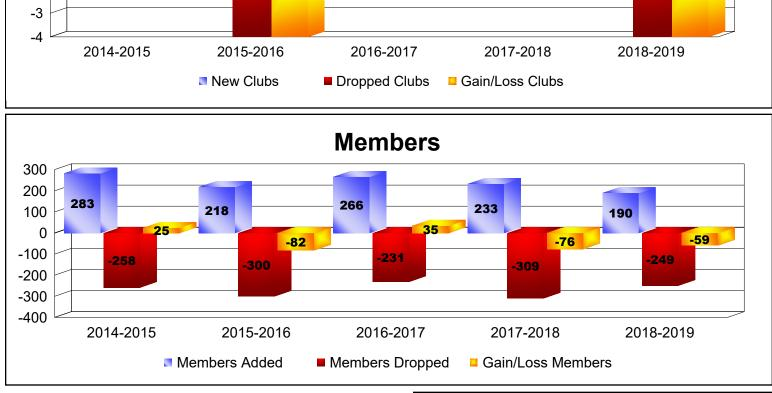
District 35 O

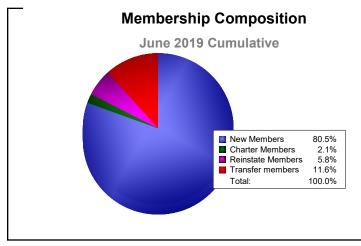
0

-1 -2

As of June 2019 Cumulative

Year	New Clubs	Dropped Clubs	Gain/ Loss Clubs	New Members	Charter Members	Reinstate Members	Transfer Members	Total Member Added	Total Members Dropped	Gain/ Loss Members
2014-2015	2	-2	0	178	52	16	37	283	-258	25
2015-2016	0	-4	-4	143	29	15	31	218	-300	-82
2016-2017	2	-1	1	185	49	5	27	266	-231	35
2017-2018	1	-1	0	170	27	14	22	233	-309	-76
2018-2019	0	-4	-4	153	4	11	22	190	-249	-59
Average	1	-2	-1	166	32	12	28	238	-269	-31
Clubs										



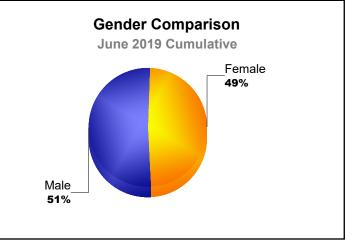


0

-4

-4

0



0

-4

-4